

MC601V North America Version / Dimming Function





Introduction

- Automatic switching or dimming when used in combination with 1-10V dimmable LED drivers or ballasts.
- Built-in daylight sensor.
- 1-10V interface can match up with Merrytek stand-alone daylight sensor MS01 and achieve daylight harvesting.
- Compact size makes it suitable to fix within most luminaires.
- Detection area, time delay and daylight threshold can be precisely set via DIP switch.
- Wide detection area, range up to 16m in diameter.
- Support higher mounting height 15m Max.
- Optional surface mounting and base mounting

The MC601V innovative and active motion detectors with HF system 5.8GHz. Motion can be detected through plastic, glass and thin non-metal materials.

The sensors allow energy saving without compromising comfort. When used in combination with 1-10V dimmable LED drivers or ballasts, they can achieve 3-step dimming function, which is perfect for use in some areas that requires a light change notice before totally switch off.

Also, the 1-10V interface in the sensors can match up with Merrytek stand-alone daylight sensor MS01, and implement daylight harvesting, means the lighting system has automated controls that either turn off or dim artificial light in response to the available daylight in the space.

As it uses the third generation Merrytek technology, normal 5.8GHz microwave module can easily reach high mounting high up to 15m and long detection area 10m in radius.







Light Sensor



Hold Time 10s~30min



Mounting Height 15 m Max.



Cluster-control Version



Automatic Dimming



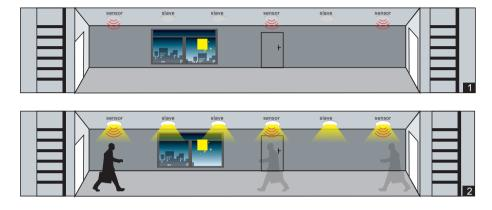
5 Years Guarantee



Dimming Function

3-step dimming function

Lamps in corridor are controlled by several sensors. Once any motion is detected by one of sensors, the motion signal will be transmitted to other sensors connected together. Then, all lamps switch on at the same time, instead of switching on the lamps in the area where motion is detected.



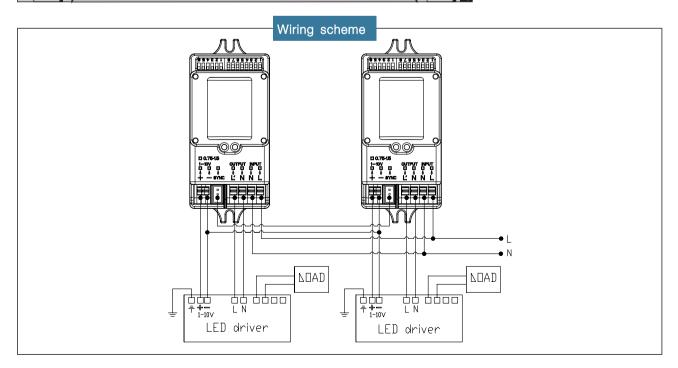
- No motion detected, all lamps switch off.
- Any movement is detected from any direction, all lamps synchronously switch on.



No motion is detected in detection area, all lamps synchronously dim to a low light level after hold time.



After stand-by period, the lamps switch off if no movement is detected in the detection zone.





ON-OFF Function

Motion sensor MC601V + LED driver or ballast (Any brand)

MC601V is an innovative motion sensor, switch on the light on detection of movement, and switch off after a hold time when there is no motion detected. As built-in daylight sensor can read brightness value, the sensor does not switch on the light if with sufficient natural light.



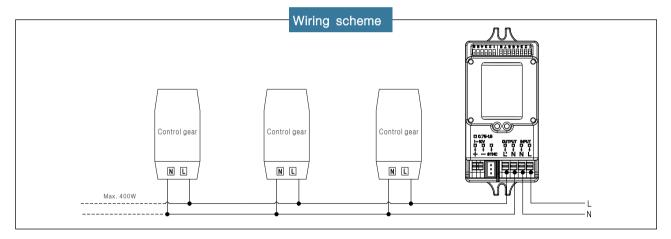
With sufficient light, the lamp doesn't switch on.



With insufficient ambient light, the sensor switches on the lamp when motion is detected.



After hold time, the sensor switches off the lamp when no motion is detected.



Daylight Harvesting

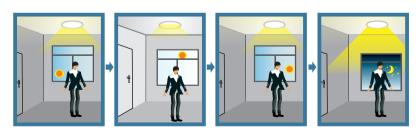
When used in combination with Merrytek daylight sensor MS01, the system has automated controls that either turn off or dim artificial light in response to the available daylight in the space.



Ambient light larger than preset illumination level (Set by 1-10V daylight sensor), the lamp keeps off



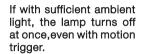
Ambient light below than preset illumination level, the lamp switches on when motion is detected.



The lamp lights on 100% illumination or dims to maintain the preset illumination level against the level of ambient light.



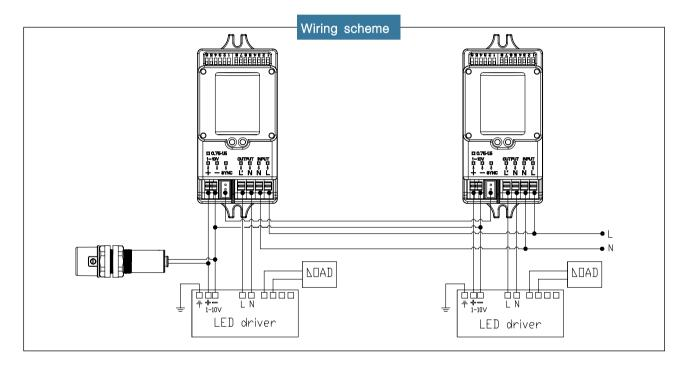




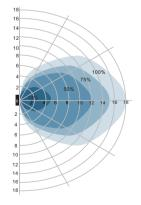




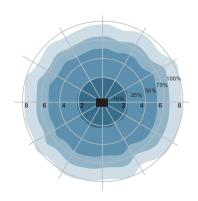
If with insufficient ambient light, the lamp dims to stand-by dimming level (Set in the motion sensor) when no motion detected ofter hold time, and then switches off after stand-by period.



Detection Pattern

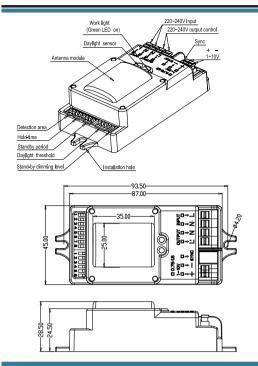


Wall mounting pattern (Unit: m)
Suggested installation height: 1-1.8m



Ceiling mounting pattern (Unit: m) Suggested installation height: 2.5-10m





MC601V	
Operating voltage	120~277Vac, 50Hz/60Hz
Rated capacitive load	120V@400W;220-240V@800W;277V@1000W
HF system	5.8GHz±75MHz, ISM wave band
Transmitting power	<0.5mW
Power consumption	≤0.5W(standby), <1W(operation)
Detection zone	Max.(D x H): 16m x 15m
Detection sensitivity	10% / 50% / 75% / 100%
Hold time	5s/30s/90s/3min/20min/+ω
Daylight sensor	2lux/5lux / 10lux / 25lux /50lux / 100lux / Disable
Stand-by period	0s/5s/5min/10min/30min/1h/+Disable
Stand-by dimming level	10%/20%/30%/50%
Mounting height	15m Max.
Motion detection	0.5~3m/s
Detection angle	150°(wall installation),
	360°(ceiling installation)
Operating temperature	-35℃~70℃
IP rating	IP20

Setting

By selecting the combination on the DIP switches, sensor data can be precisely set for each specific application.

	L		1	2	
ON	Г	Ι	ON	ON	100%
	Г	II	ON	-	75%
		III	-	ON	50%
	Г	ΙV	-	-	10%
		3	4	5	
		-	-	_	
	Ι	ON	ON	ON	5S
ON	II	-	ON	ON	308
<u> I</u>	III	ON	-	ON	90S
	ΙV	-	-	ON	3min
l ⊔ ∣	V	ON	ON	-	20min
	VI	-	-	-	+∞

	100				
1)	Δt	മവ		n a	rea
-	σı	-CU	\Box	па	ıca

Detection area can be reduced by selecting the combination on the DIP switches to fit precisely each application.

Hold time

Refers to the time period the lamp remains at 100% illumination after no motion detected.

		6	7	8	
	Ι	ON	ON	ON	08
ON	II	-	ON	ON	5S
<u> </u>	III	ON	-	ON	5min
	ΙV	-	-	ON	10min
∐	V	ON	ON	-	30min
	VI	_	ON	-	1h
	VII	-	-	-	Disable

	Ι	ON	ON	ON	08
ON	II	-	ON	ON	5S
Ţ	III	ON	-	ON	5min
	ΙV	-	-	ON	10min
Ш	V	ON	ON	-	30min
	VI	_	ON	_	1 h
	* ***				

		1	2	3	4	
	Ι	-	-	ON	ON	2Lux
ON	II	-	-	-	ON	5Lux
I	III	-	ON	ON	_	10Lux
	ΙV	-	-	ON	_	25Lux
	V	-	ON	-	-	50Lux
	VI	ON	-	-	-	100Lux
	VII	_	_	-	_	Disable

	_	_	_	_
		5	6	
ON	Ι	ON	ON	50%
I	II	-	ON	30%
	III	ON	-	20%
	IV	-	-	10%

Stand-by period

Refers to the time period the lamp remains at a low light level before it completely switches off in the long absence of people.

When set to"+∞" mode, the low light is maintained until motion is detected.

Daylight sensor

The sensor can be set to only allow the lamp to illuminate below a defined ambient brightness threshold.

When set to Disable mode, the daylight sensor will switch on the lamp when motion is detected regardless of ambient light level.

50lux, 30lux: twilight operation, 10lux, 5lux: darkness operation only. Note that daylight sensor is active only when lamp totally switches off.

Stand-by dimming level

The low light level you would like to have after the hold time in the long absence of people.