







Model Number

ML100-8-1000-RT/102/115

Diffuse mode sensor with 2 m fixed cable

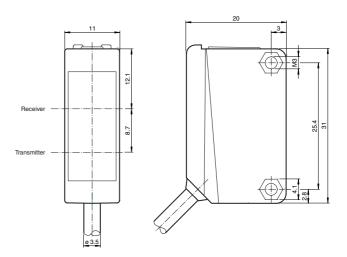
Features

- Miniature design
- Easy to use
- Very bright, highly visible light spot
- Full metal thread mounting
- Highly visible LEDs for Power ON and switching state
- Not sensitive to ambient light

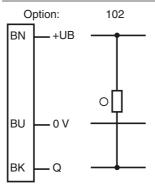
Product information

The ML100 series is characterized by its miniature housing with integral, all-metal threaded bushings. All versions are equipped with a visible red transmitter LED. This greatly simplifies installation and commissioning. The switching states are easily visible from all directions thanks to the highly visible LEDs.

Dimensions

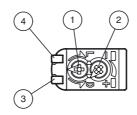


Electrical connection



- O = Light on
- = Dark on

Indicators/operating means



_			
1	Light-Dark-switching		
2	Sensitivity adjuster		
3	3 Signal display yellow		
4	Operating display	areen	

Technical data				
General specifications				
Detection range		0 1000 mm		
Adjustment range		100 1000 mm		
Reference target		standard white, 100 mm x 100 mm		
Light source		LED		
Light type		modulated visible red light		
Polarization filter		no		
Diameter of the light spot		approx. 75 mm at a distance of 1000 mm		
Angle of divergence		approx. 2 °		
Optical face		frontal		
Ambient light limit		EN 60947-5-2:2007+A1:2012		
Functional safety related parameters				
MTTF _d		860 a		
Mission Time (T _M)		20 a		
Diagnostic Coverage (DC)		0 %		
Indicators/operating means				
Operation indicator		LED green: power on		
Function indicator		LED yellow, lights up with receiver lit		
Control elements		sensitivity adjustment		
Control elements		Light-on/dark-on changeover switch		
Electrical specifications				
Operating voltage	U _B	10 30 V DC		
Ripple		max. 10 %		
No-load supply current	I ₀	< 20 mA		
Output				
Switching type		The switching type of the sensor is adjustable. The default setting is: light on		
Signal output		1 NPN output, short-circuit protected, reverse polarity protected, open collector		
Switching voltage		max. 30 V DC		
Switching current		max. 100 mA , resistive load		
Voltage drop	U_d	≤ 1.5 V DC		
Switching frequency	f	1000 Hz		
Response time		0.5 ms		
Ambient conditions				
Ambient temperature		-30 60 °C (-22 140 °F)		
Storage temperature		-40 70 °C (-40 158 °F)		
Mechanical specifications				
Degree of protection		IP67		
Connection		2 m fixed cable		
Material				
Housing		PC (Polycarbonate)		
Optical face		PMMA		
Mass		approx. 50 g		
Cable length	2 m			
Compliance with standards and ves	directi-			
Directive conformity				
EMC Directive 2004/108/EC		EN 60947-5-2		
Standard conformity				
Standards		UL 60947-5-2		
Approvals and certificates				
UL approval		cULus Listed, Class 2 Power Source or listed Power Supply with a limited voltage output with (maybe integrated) fuse (max. 3.3 A according UL248), Type 1 enclosure		
CCC approval		CCC approval / marking not required for products rated ≤36 V		

Accessories

OMH-ML100-01

Mounting aid for ML100 series, Mounting bracket

OMH-ML100-02

Mounting aid for ML100 series, Mounting bracket

OMH-ML100-03

Mounting aid for round steel ø 12 mm or sheet 1.5 mm ... 3 mm

OMH-ML100-04

Mounting aid for ML100 series, Mounting bracket

OMH-ML100-05

Mounting aid for ML100 series, Mounting bracket

OMH-F10-ML100

Mounting aid for ML100 series

OMH-10

Mounting aid

OMH-ML100-S1

Mounting bracket

OMH-ML100-08

Mounting aid for ML100 series, Snap-in

Other suitable accessories can be found at www.pepperl-fuchs.com

Curves/Diagrams

